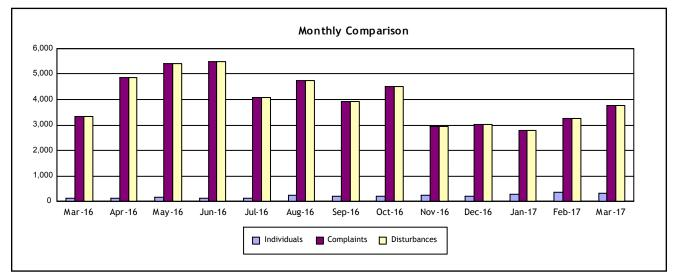
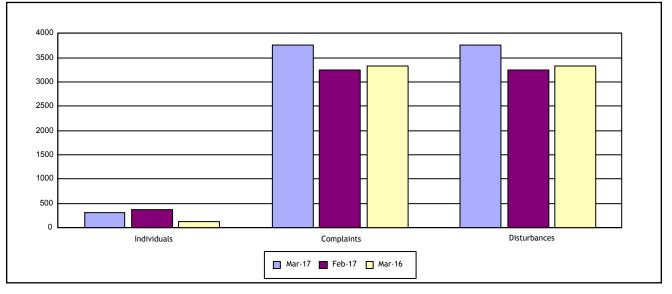


Period : March 2017

Individuals Submitting Noise Complaints	320
Noise Complaints Received	3,758
Noise Disturbances Reported	3,758



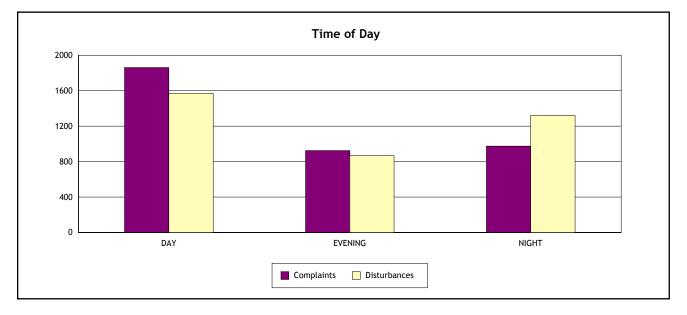
	March 2017	February 2017	% Change	March 2016	% Change
Individuals	320	381	-16%	124	158%
Complaints	3,758	3,247	16%	3,323	13%
Disturbances	3,758	3,247	16%	3,323	13%

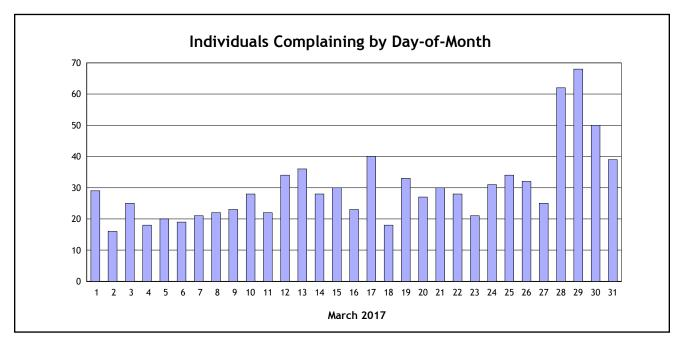




Period : March 2017

	Day (7:00 am - 7:00 pm)	Evening (7:00 pm - 10:00 pm)	Night (10:00 pm - 7:00 am)
Complaints	1,860	924	974
Disturbances	1,570	867	1,321







Period:March 2017

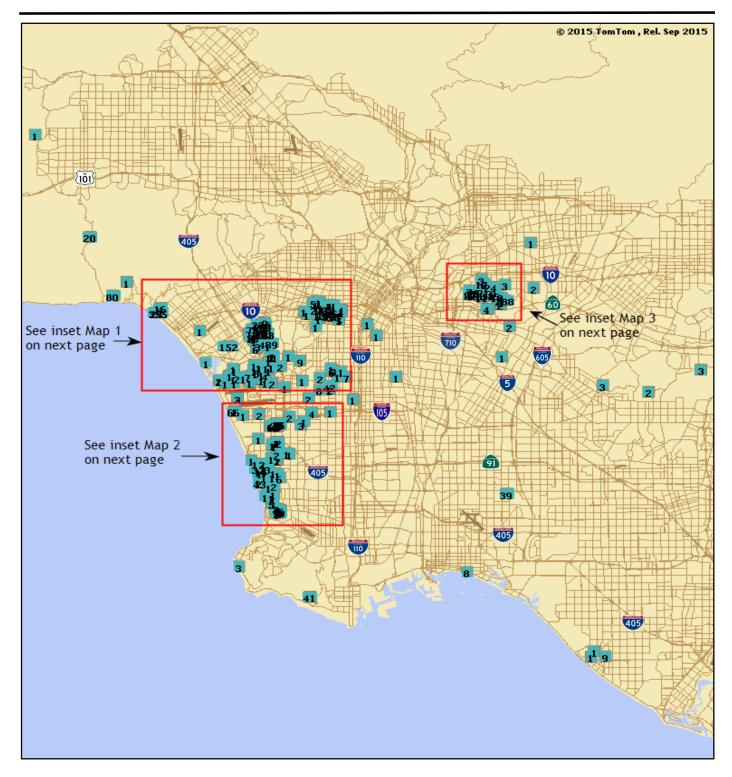
City	Individuals	Complaints	Percentage of Complaints**
Alhambra	1	3	< 1%
Chino Hills	1	1	< 1%
Culver City	33	1458	39%
El Segundo	4	70	2%
Hawthorne	81	168	4%
Hermosa Beach	13	62	2%
Huntington Beach	3	11	< 1%
Inglewood	8	29	< 1%
La Habra	1	2	< 1%
Laguna Niguel	1	2	< 1%
Lakewood	1	39	1%
Long Beach	1	8	< 1%
Los Angeles	79	679	18%
Manhattan Beach	6	7	< 1%
Marina Del Rey	1	1	< 1%
Montebello	3	4	< 1%
Monterey Park	31	518	14%
Ontario	1	1	< 1%
Pacific Palisades	2	81	2%
Palos Verdes Estates	1	3	< 1%
Playa Del Rey	4	5	< 1%
Playa Vista	2	2	< 1%
Rancho Palos Verdes	1	41	1%
Redondo Beach	23	55	1%
Rosemead	1	2	< 1%
Rowland Heights	1	3	< 1%
San Gabriel	1	1	< 1%
Santa Cruz	1	43	1%
Santa Monica	5	400	11%
Topanga	1	20	< 1%
Torrance	5	27	< 1%
Trabuco Canyon	1	8	< 1%
West Hills	1	1	< 1%
Whittier	1	3	< 1%
TOTAL	320	3758	0 10 20 30 40 50 60 70 80 90 100



Aircraft Noise Community Response Report

Complaint Distribution Map

Los Angeles International Airport Period: March 2017



*Box indicates the location of complainant and the number within the box indicates number of complaints submitted Note: Not included in map are complaints received from Chino Hills, Laguna Niguel, Ontario, Santa Cruz, and Trabuco Canyon, CA.

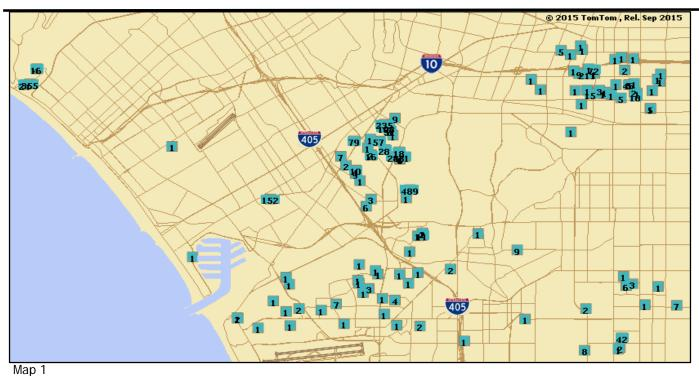


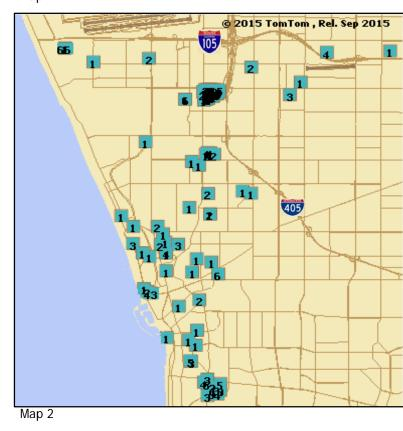
Aircraft Noise Community Response Report

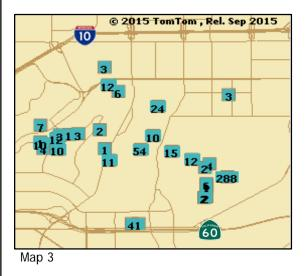
Complaint Distribution Map

Los Angeles International Airport

Period: March 2017





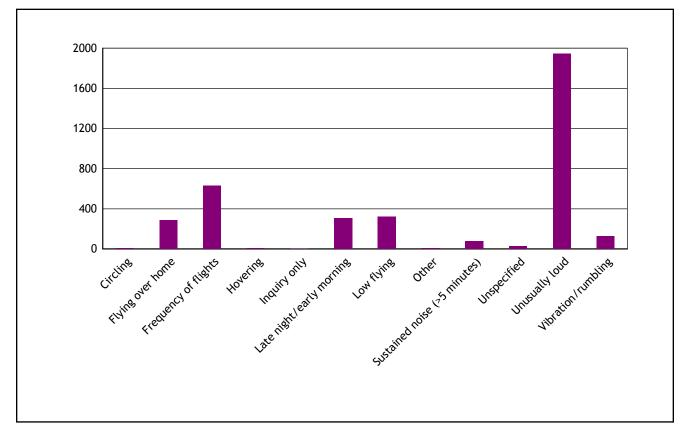


*Box indicates the location of complainant and the number within the box indicates number of complaints submitted



Period : March 2017

Type of Disturbance*	Number of Complaints
Circling	9
Flying over home	289
Frequency of flights	632
Hovering	10
Inquiry only	2
Late night/early morning	306
Low flying	320
Other	10
Sustained noise (>5 minutes)	78
Unspecified	28
Unusually loud	1944
Vibration/rumbling	130
TOTAL	3,758



Note: * As reported by complainant.



Aircraft Noise Community Response Report Operations Receiving Two or More Complaints Los Angeles International Airport

Period : March 2017

Date	Time	Operator/ Flight No.	Aircraft Type	Runway	Operation Detail	Complaint Count
03/04/2017	2:26:52	NCA101	B744	07R	East Departure during Over Ocean	3
03/09/2017	22:06:25	AAY339	A319	24R	Standard Arrival Operation	2
03/29/2017	3:12:11	FDX1876	B763	25L	Deviation from Over-Ocean Ops	2
03/29/2017	4:42:35	TSU1347	CVLT	25R	Standard Turboprop Departure	2

No	<u>e</u>
AA	ALLEGIANT AIR INC.
FD	K FEDERAL EXPRESS CORPORATION
NC	A NIPPON CARGO AIRLINES
TS	J GULF & CARIBBEAN CARGO, INC.



Aircraft Noise Community Response Report Deviations from Over-Ocean Operations (Between Midnight and 0630 Hours) Los Angeles International Airport Period : March 2017

Date	Start Time	End Time	Duration (hours:mins:secs)	Flow	Reason
3/1/2017	00:00:00	06:29:59	06:29:59	West Flow	Runway Closure (25L)
3/2/2017	00:00:00	06:29:59	06:29:59	West Flow	Metroplex Flight Testing
3/3/2017	00:00:00	01:44:59	01:44:59	West Flow	Volume
3/3/2017	01:45:00	04:11:59	02:26:59	East Flow	Metroplex Flight Testing
3/3/2017	04:12:00	06:29:59	02:17:59	West Flow	Metroplex Flight Testing
3/4/2017	00:00:00	00:17:59	00:17:59	West Flow	Volume
3/4/2017	06:28:00	06:29:59	00:01:59	West Flow	West Operations Transition
3/5/2017	00:00:00	03:59:59	03:59:59	West Flow	Runway Closure (24R)
3/6/2017	00:00:00	06:29:59	06:29:59	West Flow	Runway Closure (24R)
3/7/2017	00:00:00	06:29:59	06:29:59	West Flow	Runway Closure (24R)
3/8/2017	00:00:00	00:05:59	00:05:59	West Flow	Over Ocean Operations Transition
3/8/2017	06:05:00	06:29:59	00:24:59	West Flow	Unknown
3/9/2017	00:00:00	00:35:59	00:35:59	West Flow	Unknown
3/9/2017	06:19:00	06:29:59	00:10:59	West Flow	West Operations Transition
3/10/2017	00:00:00	00:04:59	00:04:59	West Flow	Over Ocean Operations Transition
3/10/2017	06:10:00	06:29:59	00:19:59	West Flow	SoCal TRACON Advised
3/11/2017	00:00:00	00:01:59	00:01:59	West Flow	Over Ocean Operations Transition
3/12/2017	00:00:00	06:29:59	06:29:59	West Flow	Weather
3/13/2017	00:00:00	06:29:59	06:29:59	West Flow	Low Ceilings and Visibility
3/14/2017	00:00:00	06:29:59	06:29:59	West Flow	Low Ceilings and Visibility
3/15/2017	00:00:00	06:29:59	06:29:59	West Flow	Low Ceilings and Visibility
3/16/2017	00:00:00	06:29:59	06:29:59	West Flow	Volume
3/17/2017	00:00:00	06:29:59	06:29:59	West Flow	Weather
3/18/2017	00:00:00	06:29:59	06:29:59	West Flow	Weather



Aircraft Noise Community Response Report Deviations from Over-Ocean Operations (Between Midnight and 0630 Hours) Los Angeles International Airport Period : March 2017

Date	Start Time	End Time	Duration (hours:mins:secs)	Flow	Reason
3/19/2017	00:00:00	00:51:59	00:51:59	West Flow	Weather
3/19/2017	05:58:00	06:29:59	00:31:59	West Flow	Weather
3/20/2017	00:00:00	06:29:59	06:29:59	West Flow	FAA Flight Check and Runway Closure (25L)
3/21/2017	05:50:00	06:29:59	00:39:59	West Flow	Unknown
3/22/2017	00:00:00	06:29:59	06:29:59	West Flow	Weather
3/23/2017	00:00:00	06:29:59	06:29:59	West Flow	Runway Closure
3/24/2017	00:00:00	00:05:59	00:05:59	West Flow	Over Ocean Operations Transition
3/24/2017	06:13:00	06:29:59	00:16:59	West Flow	West Operations Transition
3/25/2017	00:00:00	04:44:59	04:44:59	West Flow	Winds
3/25/2017	06:14:00	06:29:59	00:15:59	West Flow	West Operations Transition
3/26/2017	00:00:00	01:09:59	01:09:59	West Flow	Winds
3/26/2017	06:05:00	06:29:59	00:24:59	West Flow	Unknown
3/27/2017	06:15:00	06:29:59	00:14:59	West Flow	West Operations Transition
3/28/2017	00:00:00	06:29:59	06:29:59	West Flow	Winds
3/29/2017	00:19:00	06:29:59	06:10:59	West Flow	Runway Closure
3/30/2017	00:00:00	00:09:59	00:09:59	West Flow	Over Ocean Operations Transition
3/30/2017	05:45:00	06:29:59	00:44:59	West Flow	Unknown
3/31/2017	00:00:00	00:11:59	00:11:59	West Flow	Over Ocean Operations Transition
3/31/2017	01:32:00	06:29:59	04:57:59	West Flow	Winds